DBE/TBE Participation for December 2020 & Year-end Totals

MILWAUKEE COUNTY CBDP DIVISION

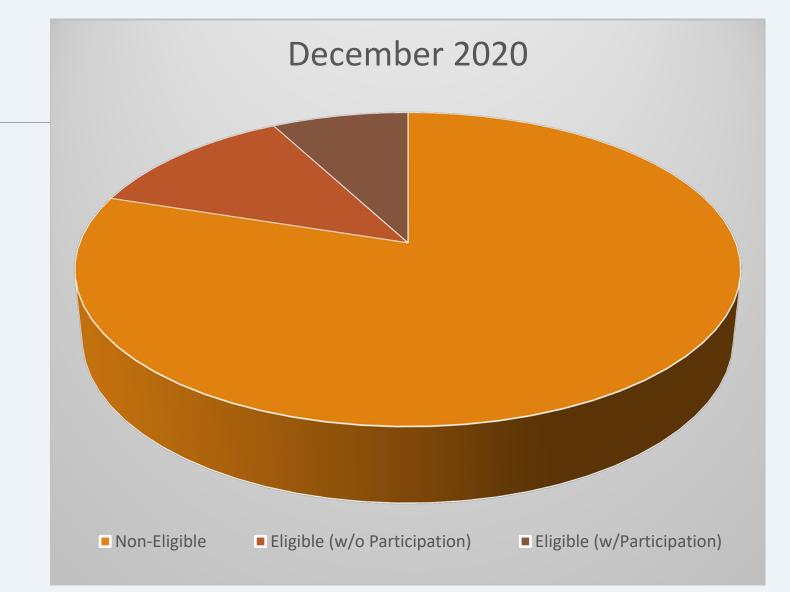
MARCH 2021

## December 2020

Estimated Committed Total Contract Dollars Awarded \$44,097,772

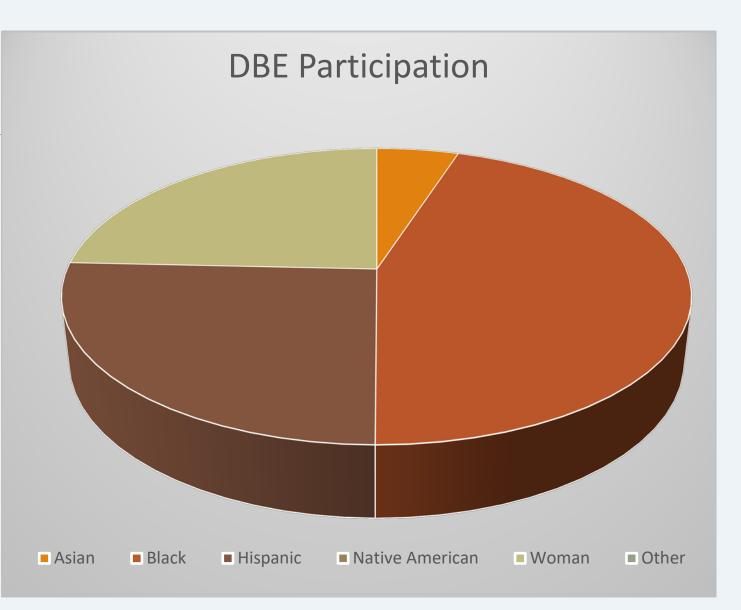
Estimated Eligible Contract Dollars Awarded \$8,836,533

Estimated participation on eligible contracts totaled \$3,438,832 or 38.9%

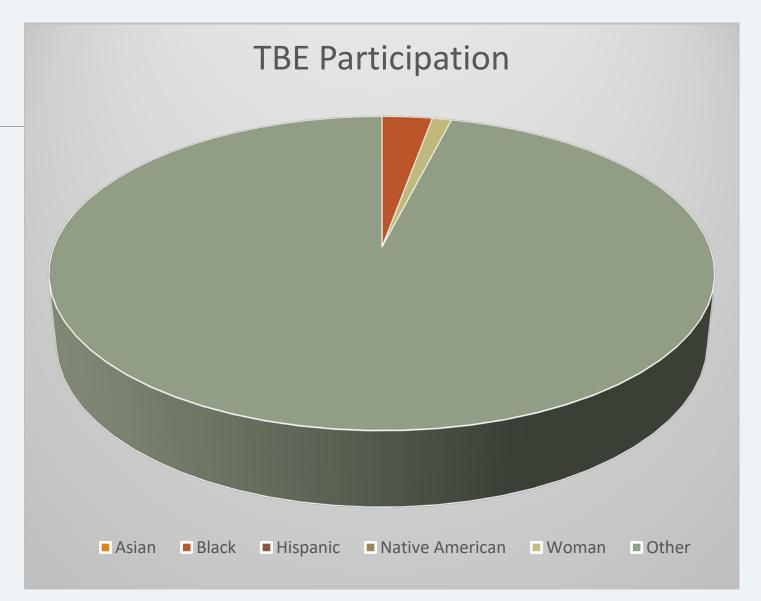


December 2020	
DBE Participation	

Total	\$798,912	100%
Other	\$0	0%
Woman	\$194,000	24.3%
Nat. Am	\$0	0%
Hispanic	\$204,912	25.6%
Black	\$360,000	45.1%
Asian	\$40,000	5%

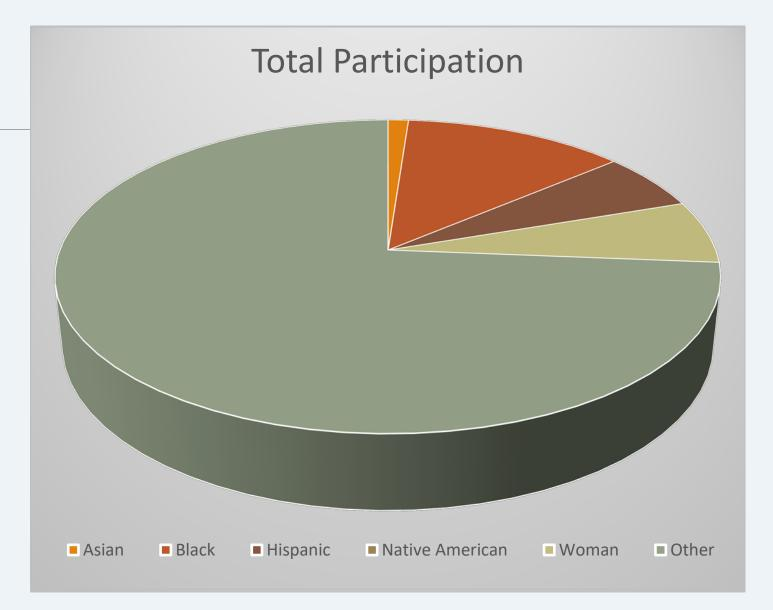


December 2020 TBE Participation			
Asian	\$0	0%	
Black	\$75,482	2.9%	
Hispanic	\$0	0%	
Nat. Am	\$0	0%	
Woman	\$29,170	1.1%	
Other	\$2,535,268	96.0%	
Total	\$2,639,920.00	100.0%	

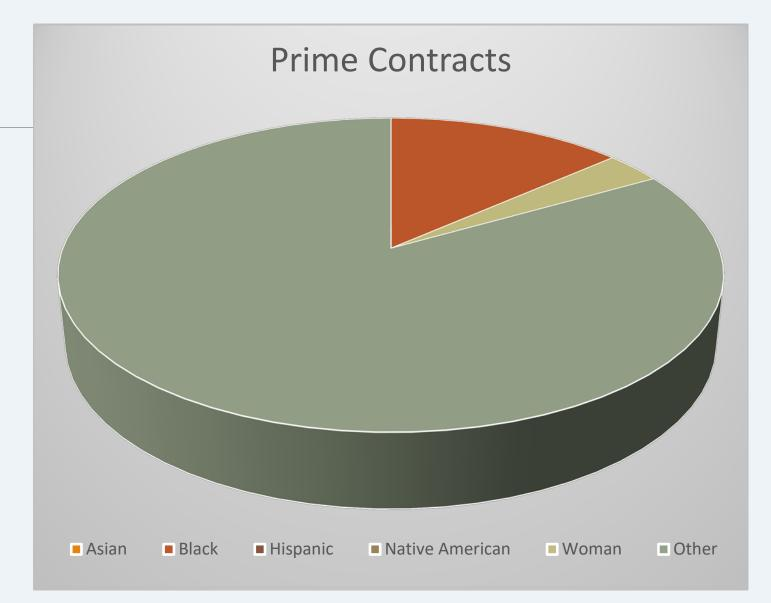


Dece	mber 2020
Total	Participation

Total	\$3,438,832.00	100.0%
Other	\$2,535,268.00	73.7%
Woman	\$223,170.00	6.5%
Nat. Am	\$0	0.0%
Hispanic	\$204,912.00	6.0%
Black	\$435,482.00	12.7%
Asian	\$40,000.00	1.1%



December 2020 Prime Contracts			
Asian	\$0	0.0%	
Black	\$411,140.00	13.5%	
Hispanic	\$0	0.0%	
Nat. Am	\$0	0.0%	
Woman	\$99,000.00	3.3%	
Other	\$2,535,268.00	83.2%	
Total	\$3,045,408.00	100.0%	



December 2020 Subcontracts		Subcontracts
Asian \$40,000	10.2%	
Black \$24,342	6.2%	
Hispanic \$204,912	52.0%	
Nat. Am \$0	0.0%	
Woman \$124,170	31.6%	
Other \$0	0.0%	
Total \$393,424	100.0%	
		Asian Black Hispanic Native American Woman Other

January - December 2020 Contracts

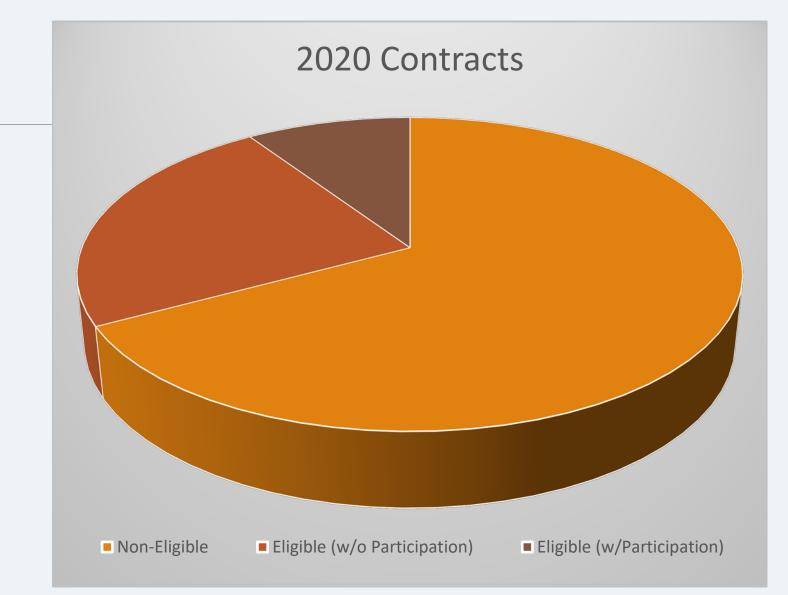
Non-Eligible \$156,080,000.00 67.1%

Eligible (w/o Participation) \$54,630,000.00 23.5%

Eligible (w/Participation) \$21,860,000.00 9.4%

100%

<u>Total</u> \$232,570,000.00



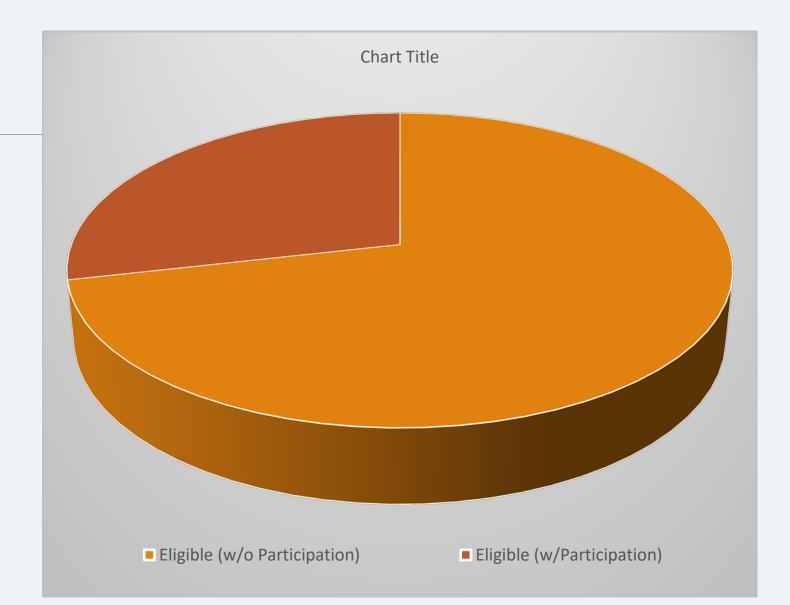
January - December 2020 Eligible Contracts

Eligible (w/o Participation) \$54,630,000.00 71.4%

Eligible (w/Participation) \$21,860,000.00 28.6%

<u>Total</u> \$76,490,000.00

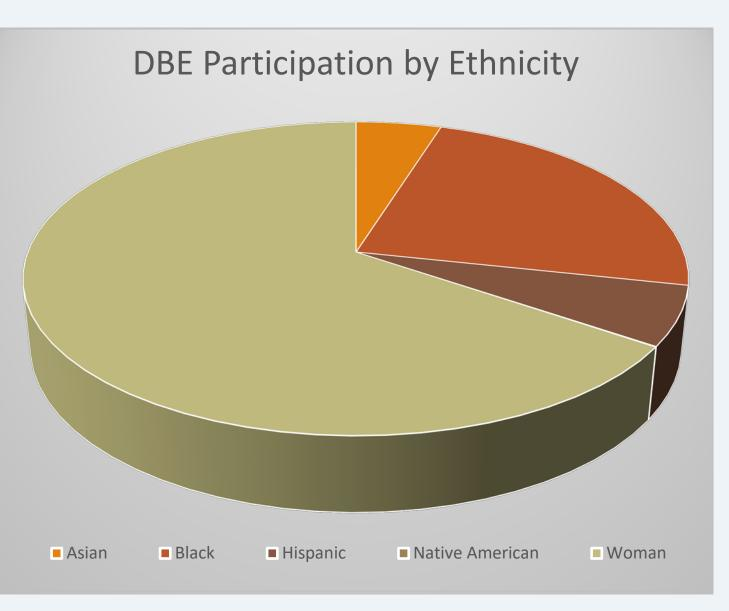
100%



### May - December 2020 DBE Participation

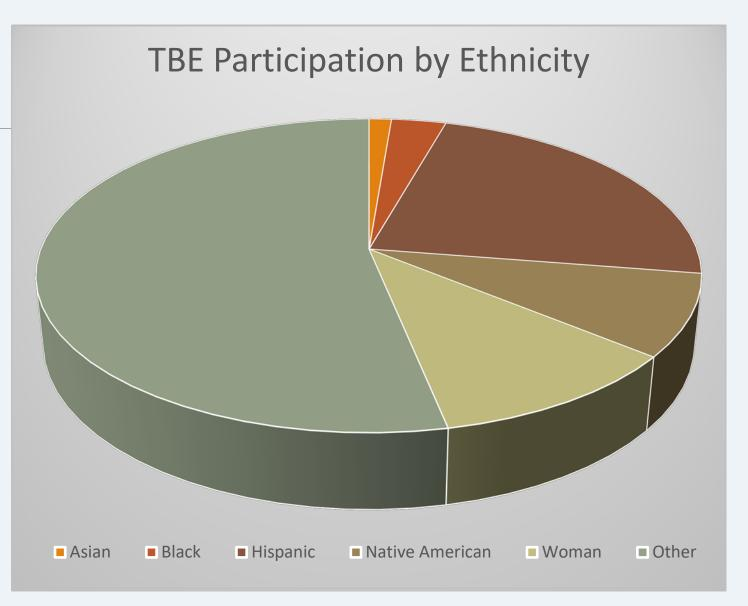
Asian	\$181,774.00	4.9%
Black	\$879,351.00	23.5%
Hispanic	\$227,912.00	6.1%
Nat. Am	\$2,400.00	0.1%
Woman	\$2,447,149.00	65.5%

# Total \$3,738,586.00 100.0%



#### May - December 2020 TBE Participation

Total	\$8,694,259.00	100.0%
Other	\$4,626,849.00	53.2%
Woman	\$945,416.00	10.9%
Nat. Am	\$732,256.00	8.4%
Hispanic	\$2,008,246.00	23.1%
Black	\$270,604.00	3.1%
Asian	\$110,888.00	1.3%



### May - December 2020 Total Participation by Ethnicity

Asian	\$292,662.00	2.4%
Black	\$1,149,955.00	9.2%
Hispanic	\$2,236,158.00	18.0%
Nat. Am	\$734,656.00	5.9%
Woman	\$3,392,565.00	27.3%
Other	\$4,626,849.00	37.2%

Total \$12,432,845.00 100.0%

