6. CASE STUDIES: HOW DOES THE MITCHELL PARK HORTICULTURAL CONSERVATORY — DOMES COMPARE?

CASE STUDY RESEARCH

Context

- o Population
- Median Income
- o Climate

Finance

- o Expenses
- o Revenue
- Donations
- o Fee

Operations

- Attendance
- o Hours
- o Ownership
- Site Control
- o Size (acres)
- o Value of Plant Collection
- o Size of Staff
- Year Founded

Programming

Structure

- o Year Built
- History of Conservatory Structures
- Architectural Style and StructureType
- Construction Cost
- Architect
- Square Footage
- o Historic Designations

MIDWEST

		Chicago Botanic Garden (Chicago, IL)	Cincinnati Zoo & Botanical Garden (Cincinnati, OH)	Mitchell Park Conservatory (Milwaukee, WI)	Missouri Botanical Garden (St. Louis, MO)	Como Park Zoo & Conservatory (St. Paul, MN)
CONTEXT	City Population					
	City Median HH Income					
1000000000	Climate					
FINANCE	Expenses - FY 2014					
	Revenue - FY 2014					
	Net Revenue					
	Net assets at FYE 2014					
00000000	Total Donations					
	Fee					
OPERATIONS	Attendance					
	Hours					
	Ownership					
	Year Founded					
PROGRAMMING	Programming / Activities					

		UNITED STATES & INTERNATIONAL					
		Brooklyn Botanic Garden (Brooklyn Borough, Kings County, New York)	Denver Botanic Gardens (Denver, CO)	San Diego Botanic Garden (San Diego, CA)	Royal Botanic Gardens, Kew (Surrey, London, UK)	Toronto Botanical Garden (Toronto, ON)	United States Botanic Garden (Washington, DC)
CONTEXT	City Population						
	City Median HH Income						
000000	Climate						
FINANCE	Expenses - FY 2014						
	Revenue - FY 2014						
	Net Revenue						
	Net assets at FYE 2014						
	Total Donations						
	Fee						
OPERATIONS	Attendance						
	Hours						
	Ownership						
	Year Founded						
PROGRAMMING	Programming / Activities						

CASE STUDY RESEARCH

- Missouri Botanical Garden (St. Louis, MO)
- Phipps Conservatory and Botanical Gardens (Pittsburgh, PA)
- Lucile Halsell Conservatory
 at the San Antonio Botanical Garden (San Antonio, TX)

MISSOURI BOTANICAL GARDEN











MISSOURI BOTANICAL GARDEN

FACILITY

- o Climatron dome (geodesic) built in 1960 (23K sf)
- Victorian District garden and Tower Grove House date to 1849
- Additional facilities include 380K
 sf of exhibitions, research, and offices
- o Founded in 1859

PROGRAMMING

- Teacher ProfessionalDevelopment
- Therapeutic Horticulture
- Master Gardeners
- Community Gardening
- Center for Conservation and Sustainable Development & William L. Brown Center
- o Cafés

MISSOURI BOTANICAL GARDEN

FINANCING

- o Exp: \$43MM; Rev: \$45MM
- o Net Rev: \$2.6MM
- Metropolitan Zoological Park and Museum District provide tax-based revenue
- Corporate sponsors with naming rights
- Donations: \$8MM

OPERATING & LEGAL

- Attend: 1.04MM
- Owned by Missouri Botanical Garden (not-for-profit trust; independent of local gov't)
- o 79 acres
- o 435 staff
- National Historic Landmark;
 National Register of Historic Places

PHIPPS CONSERVATORY & BOTANICAL GARDENS









PHIPPS CONSERVATORY & BOTANICAL GARDENS

FACILITY

- Original Victorian-style conservatory built in 1983 (43.5K sf)
- Additional 229K sf: Welcome Center, Production Greenhouse, Tropical Conservatory, Lecture Hall, & special education spaces
- o Founded in 1893

PROGRAMMING

- Monthly programming and specialty shows
- Art collections, certificate classes, seasonal camps, internships
- Teacher Advisory Committee
- Homegrown healthy food initiative
- Phipps Research Institute for Biophilia and Science Engagement
- o Café

PHIPPS CONSERVATORY & BOTANICAL GARDENS


FINANCING

- o Exp: \$9.5MM; Rev: \$10.1MM
- o Net Rev: \$642K
- Grants & donations: \$6.5MM
- o Program revenues: \$2.3MM

OPERATING & LEGAL

- Non-profit organization manages ongoing operations
- o 199 staff
- National Register of Historic
 Places; local historic designation

LUCILE HALSELL CONSERVATORY











LUCILE HALSELL CONSERVATORY

FACILITY

- Conservatory located within
 San Antonio Botanical Garden
- o Opened in 1988
- Features five rooms and pavilions with 40K sf of space
- Additional facilities
 supplemented by Daniel J.
 Sullivan Carriage House (dated to 1896)

PROGRAMMING

- Exhibitions and special programming
- Classes: flower arranging, photography, rainwater harvesting, waterwise gardening
- Children's Vegetable Garden
 Program, Nature Camp, Animal
 Botanical Classes
- WaterSaver Garden and Lane

LUCILE HALSELL CONSERVATORY

FINANCING

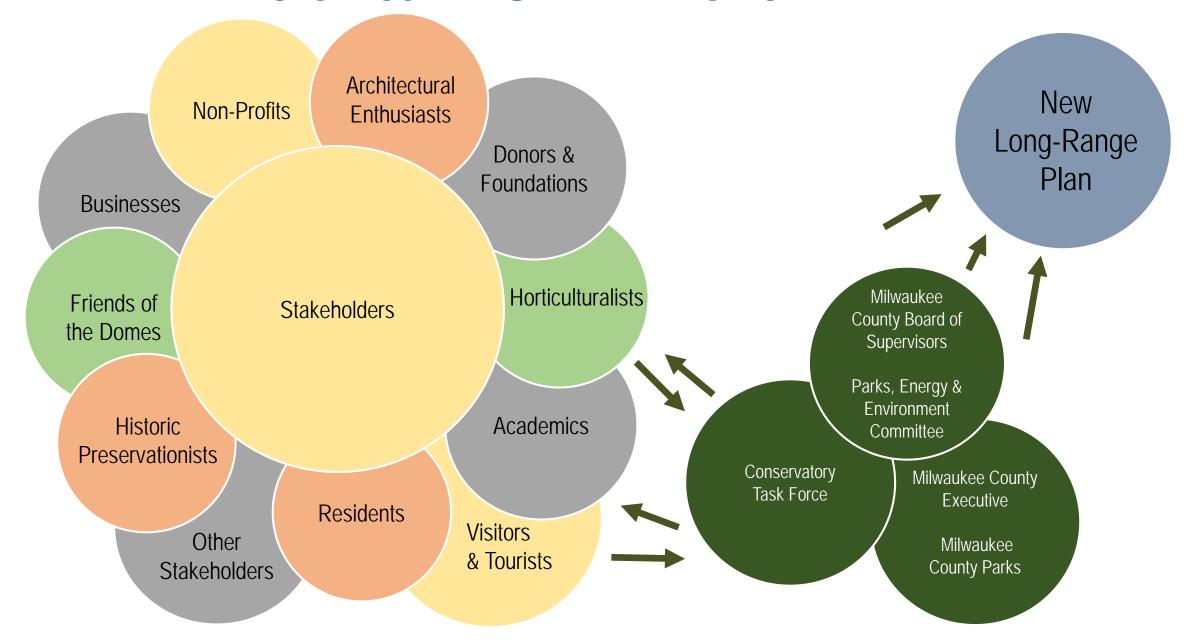
- o Exp: \$1.2MM; Rev: \$5.1MM
- o Net Rev: \$3.4MM
- Program Revenues: \$769K

OPERATING & LEGAL

- Non-profit organization manages ongoing operations
- o 39 acres
- o 31 staff, 1,000 volunteers

7. DEVELOP, DISCUSS & ADOPT A COMMUNITY ENGAGEMENT PLAN

KEY ELEMENTS OF COMMUNITY ENGAGEMENT



ENGAGEMENT WORK TO DATE

- Website: http://county.milwaukee.gov/Domes
- Open House at Show Dome Opening (April 30)
- Meetings with Friends of the Domes (May 14 & June 12)
- Public Discussion at NEWaukee Night Market (September 14)
- Community Survey (ongoing)
 http://county.milwaukee.gov/DomesSurvey

Upcoming:

- Domes Grand Re-Opening (tomorrow)
- "Meeting in a Box" Presentations by County staff
- Community Open House & Hearing

Join the Conversation!

Milwaukee County is developing a long-term plan for the Conservatory at Mitchell Park, known as "The Domes," and wants to hear from you. Now that short-term work is underway to safely re-open the Domes, we are soliciting your ideas for the future.

To learn more and to express your ideas:

- Complete the online survey at http://county.milwaukee.gov/DomesSurvey, or
- Call the Parks Department at (414) 257-PARKS to offer comments or request a paper survey

You can find general updates on the Domes at http://county.milwaukee.gov/Domes.
We look forward to hearing from you!



SHOW DOME OPENING: April 30















COMMENTS & FEEDBACK



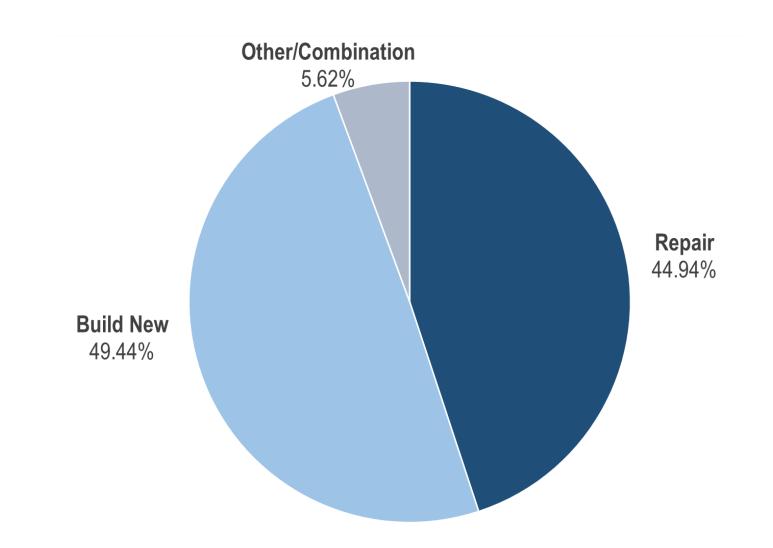






SURVEY

Respondents selected their preferred option for the Conservatory:



SURVEY

"I love the domes, but if a different glass structure is more practical and easier to maintain, then that sounds viable to me."

"These are my domes don't destroy them."

"The Domes are iconic and a one of a kind cultural amenity that is enjoyed by many."

"...All done with green intentions and energy efficiency."

MEETING IN A BOX PRESENTATION

Note: different file

ENGAGEMENT: working draft of potential groups

Community – for Open Houses & Hearings

Adjacent Neighborhood Groups

- Clarke Square Neighborhood Initiative / Journey House
- Layton Boulevard West Neighbors
- Silver City District (National Avenue businesses)
- Sixteenth Street Community Health Centers
- Southside Organizing Committee
- 27th Street BID
- Walker's Point Youth & Family Center

Commerce & Tourism

- African American Chamber of Commerce
- Greater Milwaukee Committee
- Hispanic Chamber of Commerce
- Hmong Wisconsin Chamber of Commerce
- Metropolitan Milwaukee
 Association of Commerce
- Potawatami Casino
- Public Policy Forum
- Rotary Club
- Visit Milwaukee

ENGAGEMENT: working draft of potential groups

Education & Youth

- Journey House
- Milwaukee Public Schools
- Urban Ecology Center
- Green Schools Consortium of Milwaukee
- Kids, teachers, parents

General Community & Civic Groups

- Neighborhood Leadership Institute
- Neighborhoods funded by:

Greater Milwaukee Foundation

Zilber Family Foundation

Northwestern Mutual Foundation

- NEWaukee
- County Board
- City Alderman

ENGAGEMENT: working draft of potential groups

Health

- Aurora Health Care
- Froedtert & the Medical College
- Sixteenth Street Community Health Centers
- Wheaton Franciscan Healthcare

Historic Preservation

- Historic Milwaukee, Inc.
- Milwaukee County Historical Society
- Milwaukee Preservation Alliance
- Wisconsin Historical Society

Park & Horticultural Groups

- Friends of the Domes
- MATC
- UW-Extension Master Gardeners
- Preserve Our Parks
- Park People
- Rotary Club Environment & Ecology Committee