

Estabrook Dam – Project Update

Milwaukee County Parks, Energy, and Environment Committee Meeting – June 16, 2015



Presenters

- Kevin Haley, PLA, Milwaukee County
- Don Pirrung, P.E., PH, AECOM



Estabrook Dam Aerial View, with Features





Discussion Topics

- Status of Environmental Impact Statement
- Dam Repair Design
- Fish Passage Design
- Estimated Capital Costs
- Funding
- Estimated Annual Operation and Maintenance Costs
- Dam Operation Plan
- Project Schedule



Status of Environmental Impact Statement


- Formerly Referred to Environmental Assessment
- Submit Updated Version to County on June 19, 2015
- Submit EIS to WDNR by July 10, 2015
- WDNR Holds Public Information Hearing on Dam EIS and Operation Plan in September 2015



Dam Repair Design


- Structural Improvements
- Upgrading Gates
- June 4, 2015 Dam Structural Inspection
 - ► 20% Additional deterioration since 2010 inspection







Estabrook Dam





78-Year Old Dam







Photo 7/8/10

Repair deterioration below water line at gate piers

Photo 8/8/10

Repair stairs at both ends of gated spillway





Estabrook Dam

Concrete Core

Concrete Core of Pier






Photo 1: Wall of the south abutment stairs with severe cracking



Photo 2: Closeup view of wide cracking (arrow) in the wall shown in Photo 1.






Photo 3: Upstream side of Pier 1 (left), Pier 2 (center), and Pier 3 (right) in 2010





Photo 4: View of the upstream face of Pier 2 in 2015 with spalling of the concrete at the tip of the pier. Refer to Photo 3 for comparison to 2010 observed condition.





• Fixed crest spillway, spalling concrete and shotcrete.





Fish Passage Design

- Allows fish to travel and migration
- Improves fishing and recreation
- Ozaukee County invested \$8 Million in fish passage
- Improves fish and aquatic life diversity
- County Board's 2015 budget does not include fish passage
- County is seeking grant funding
- Working with WDNR on fish passage layout
- Fish passage layout is expanding to allow for dam operation flexibility

Estimated Capital Costs

ltem	2010	2015
Dam Repair	\$1,660,000	\$2,287,000*
Fish Passage	\$857,000	\$1,325,000**
Total	\$2,517,000	\$3,612,000

*20% additional structural deterioration since 2010 increases repair costs. **Expanded fish passage to allow for dam operation flexibility.



Funding

Agency	Program	Funding Request	Grant Status
WDNR	Municipal Dam Grant	\$400,000	Set Aside*
WDNR	Stewardship Fund	\$980,717	Set Aside*
US Fish & Wildlife Foundation	Sustain Our Great Lakes (SOGL)	\$857,000	Pending
US Fish & Wildlife Service	Fish Passage	\$230,000	Pending
NOAA	Environmental Restoration	\$897,000	Pending

*WDNR has set aside these funds pending WDNR approval of the project permits, design, and operation plan.



Summary of Capital Costs and Potential Funding

A. Estimated Capital Cost Dam Repair \$2,287,000
County Capital Budget Allocation for Repair \$1,600,000
Funds Set Aside by WDNR \$1,380,717
Balance (Surplus Funds) \$693,717

Therefore, capital costs for dam repair are covered.

B. Estimated Capital Cost Fish Passage\$1,325,000Balance (Surplus Funds)\$693,717Other Pending Funding*\$1,087,000

*If pending funding reaches about \$632,000, the fish passage capital cost is covered.

Estimated Annual Operation and Maintenance Costs

- Estimated Annual O&M Costs
- TV Tower Rental Income to County
- Balance

\$160,000 \$54,000 \$106,000

County will need to budget about \$110,000 annually for O&M costs starting in 2017* for a maintenance trust fund.

*Note: By 2017, maintenance trust fund is projected to have about \$250,000 available, so 2017 costs are covered.



Dam Operations Plan

- Subject to WDNR approval
- Maintain full pool mid-May through Mid-September for recreation.
- County will monitor river levels, weather, debris buildup daily. If 10-year flood or greater, open all 10 gates to avoid flooding properties upstream.
- During major flood event, County staff will be at dam to operate gates.
- In September, open gates to lower river level, then remove stoplogs to lower the pool by 3 feet.
 - Intended to reduce ice damage to gates and protect aquatic life like mussels upstream.
- Maintain impoundment level until mid-May.

Estabrook Dam



Implementation Schedule

1.	Submit final EIS and Operation Plan to WDNR for Approval	July 10, 2015
2.	Submit Final Dam and Fish Passage Design and Permit Application to WDNR	August 31, 2015
3.	WDNR Holds Public Information Hearing on Dam EIS and Operation Plan	September 2015
4.	WDNR Approves Dam and Fish Passage Design, Operation Plan, and Permits	December 1, 2015
5.	County Bids Dam Repair and Fish Passage Project	December 15, 2015
6.	Contractor Begins Dam and Fish Passage Construction	June 1, 2016
7.	Contractor Completes Dam and Fish Passage Construction	October 31, 2016
8.	Dam and Fish Passage are Complete	October 31, 2016
9.	Approved Operation Plan for Dam is Put in Effect	May 1, 2017

AECOM