# DOWNTOWN LAKEFRONT GATEWAY PLAZA



## COMPREHENSIVE AREA PLANS




Fond du Lac

and North























Market Study, Engineering, and Land Use Plan for the Menomonee Valley

Final Report Prepared for the Department of City Development City of Milwaukee

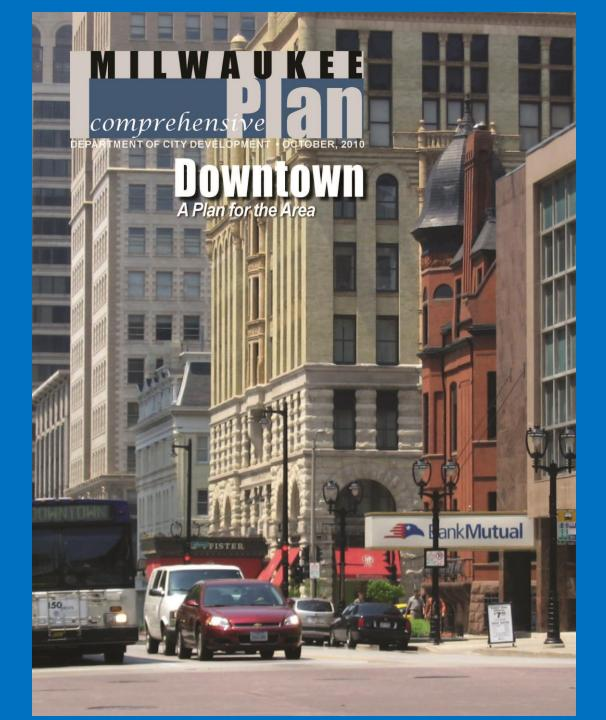


Co-Sponsors: Milwaukee Metropolitan Sewerage District Menomonee Valley Business Association

Lockwood Greene Consulting Fluor Daniel Consulting Trkla, Pettigrew, Allen & Payne, Inc. Edwards & Associates, Inc.

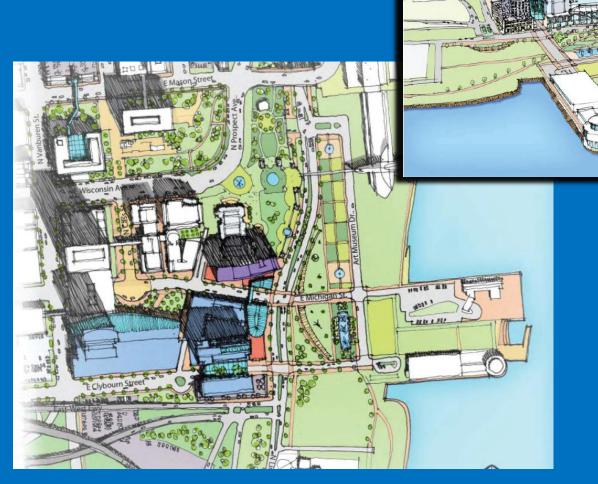
October 1998

## DOWNTOWN AREA PLAN

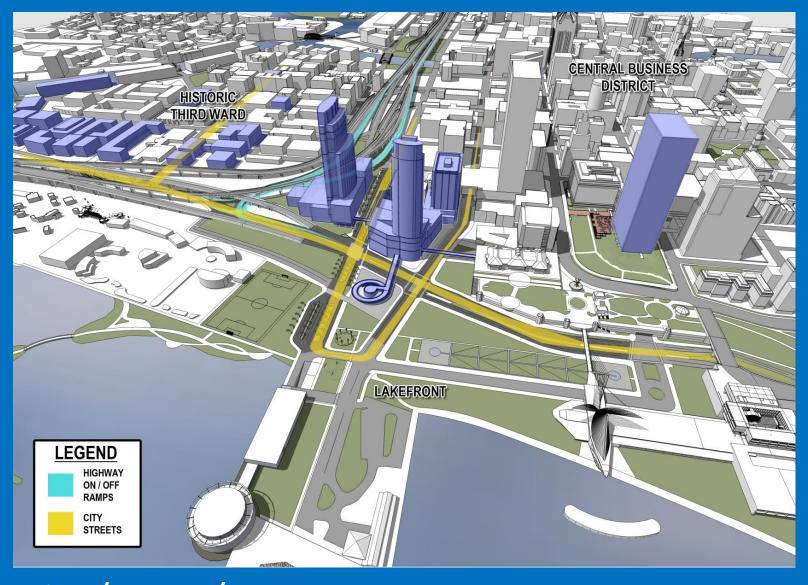


## **DOWNTOWN PLAN**

- District Goals
- Catalytic Projects



## **PARTNERSHIPS**



- City / State / County
- Surrounding Stakeholders

## LAKEFRONT GATEWAY PROJECT



ELEVATED BICYCLE AND PEDESTRIAN CROSSING

POTENTIAL DEVELOPMENT

SITE

IICAGO STREET

MILWAUKEE ART MUSEUM ADJACENT OPEN SPACE

> ENTRANCE TO LAKESHORE STATE PARK

GATEWAY PLAZA

CHICAGO STREET PLAZA

**URBAN PARK** 

## CURRENT PROJECT PLAN





## **LAKEFRONT GATEWATY PLAZA**



## James Corner Field Operations Lead Team

JAMES CORNER FIELD OPERATIONS

PROJECTS
ABOUT US
NEWS
CONTACT







MUSCOTA MARSH, COLUMBIA















## Office of James Barnett Lead Team

OJB PROJECTS NEWS ABOUT TEAM CONTAC

#### URBAN DESIGN + PLANNING

























## **AECOM Lead Team**

About

What We Do

Where We Are

News + Media

Investors



#### DESIGN + **PLANNING**

#### Practice Areas

Economics + Planning

Environmental + Ecological Planning

#### Landscape Architecture

Masterplanning + Urban Design

Strategy Plus

Sustainability

#### **Market Sectors**

Civic

Corporate

Education

Healthcare

Justice

Leisure + Cultural

Real Estate and Strategy

Sports + Venues

Transportation + Urban Design

U.S. Federal

Utilities





















#### Landscape Architecture

AECOM's understanding of how people's lives shape and are shaped by their environments has provided unique insights into the design and planning of places at all scales. Whether working on a multi-acre corporate landscape, a small urban park, or a year-round resort, our landscape architects and urban designers consider the site's physical surroundings and the needs of the client as well as the financial mechanisms, long-term political effects, implementation, and maintenance of the project.

Our practice is not simply focused on buildings and sites but on systems: the physical framework of streets, squares, parks, plazas and gardens that contribute to sense of place. Effective design requires careful integration of the myriad features of a particular site, from issues of aesthetics and to those of ecology, circulation, infrastructure, visual impacts, and economic viability. AECOM's interdisciplinary approach brings together the best creative and strategic thinkers to facilitate the reciprocal relationships between specific sites and surrounding context.

Our work takes place in a variety of settings, from established downtowns to new communities to university campuses. What all of our projects have in common is the need for practicality, quality, and attractiveness. Underlying all that we do is the ideal of making places where we ourselves and ultimately, many others - will want to be.

#### Contact

Joy Woo **Business Development** T: +1 415 955 2800

joy.woo@aecom.com

#### Relevant Information

Relevant News Renovations make McKale Center feel brand new

Homes and Community Agency reappoints AECOM as framework partner

Available Jobs

## **Graef Lead Team**



Our Firm

Our Work

Our People

### Our Work: Services

Meaningful dialogue results in successful consensus-based planning processes.



#### By Markets By Services

- > Civil
- > Construction Management
- > Environmental
- > GIS
- > Industrial Architecture
- > Landscape Architecture
- > MEP / Commissioning
- > Operations Consulting
- > Planning
- > Structural
- > Survey
- > Transportation
- > Urban Design & Redevelopment

#### GRAEF Planners work on a variety of project types for a diverse

group of clients. Our specialty is preparing detailed, innovative plans, guidelines, and concepts that enhance development, preserve the environment, and add value to your community. GRAEF planners and designers recognize the importance of a good working relationship with public officials and local citizens. Through meaningful dialogue with public agencies, community leaders, and residents, we can facilitate successful consensus-based planning and implementation processes.



#### Milwaukee Park East Master Plan

GRAEF Planners prepared a Planners assist in Master Plan and Form-Based implementing the City Development Code to guide Center Plan they new mixed-use developments in the Park East Neighborhood of Milwaukee.



New Berlin City Center

completed.



#### Greendale Comprehensive Plan

The Village of Greendale Comprehensive Plan: 2010-2035 serves as the primary document guiding land use

redevelopment/development



Waukesha Central



Cottage Grove



Drexel Town Square

#### **Planning Contacts**



Larry Witzling larry.witzling@graef-usa.com 414 / 266-9220



Stephanie Hacker Senior Planner stephanie.hacker@graef-414 / 266-9226

#### Related Documents

6 Under 36 Use Planning to Filter and Focus by Stephanie Allewalt Hacker » Shelterforce Third Place Essays » Stephanie Allewalt Hacker's Third Place Essay »

## **TIMELINE**

- September 2014 Issue Request for Qualifications
- November 2014 RFQ Submission Deadline
- February 2015 Selection/Notification of top 4 Teams
- End March/Early April 2015 Issue Request for Proposals (invited)
- June 2015 Proposals Due
- Summer 2015 Public Viewing and Comment
- Fall 2015 Judging and Selection