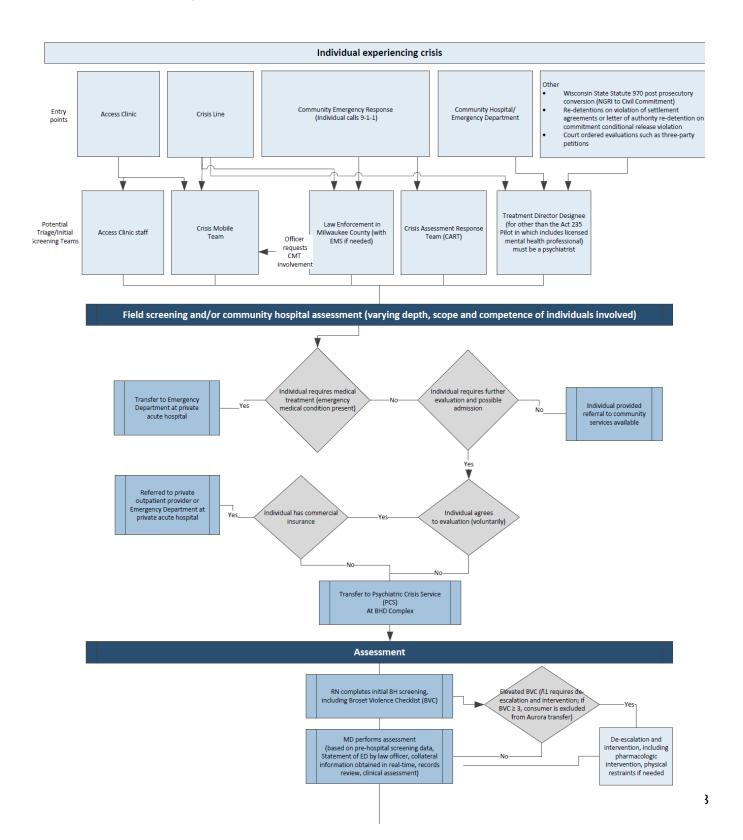
# Appendices

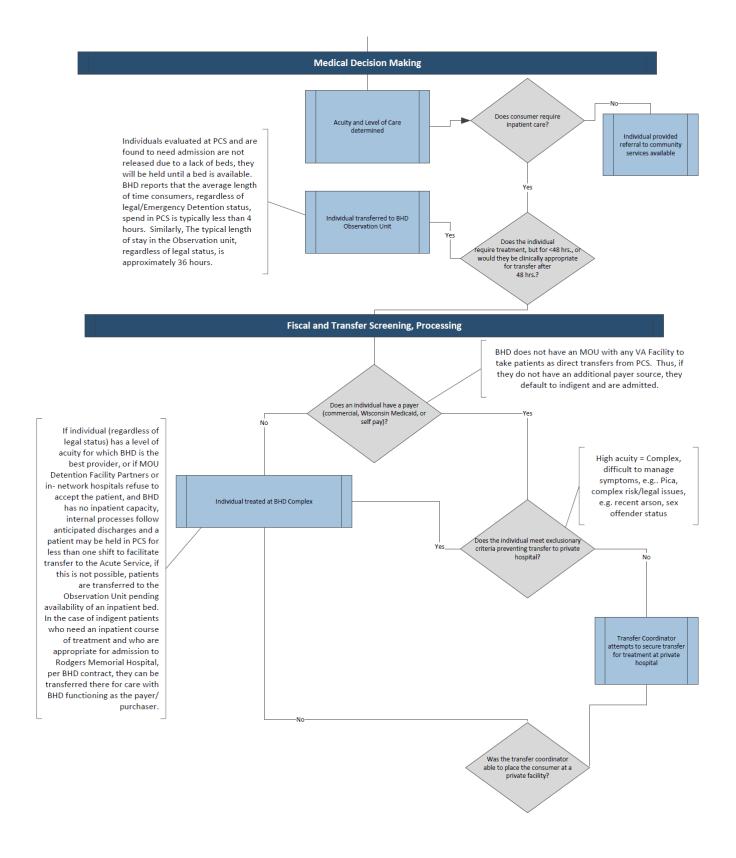
#### **Key Informant, Consumer, Advocate Interviewees**

The following are some of the meetings and follow-up telephone interviews conducted for this purpose:

- 1. DHHS Leadership: Hector Colon (Director); September 11, 2014
- 2. BHD Leadership: Patricia Schroeder (Administrator); Jim Kubicek (Deputy Administrator), Susan Gadacz (Deputy Administrator); September 11, 2014
- 3. Mental Health Task Force (MHTF): Mary Neubauer (Mental Health Task Force Member (Co-Chair of Steering Committee, Consumer), Mental Health Board Voting Member), Barbara Beckert (Mental Health Task Force Member (Coordinator of Steering Committee) ), Serge Blasberg (Mental Health Task Force Member (Steering Committee, Consumer)), Peter Hoeffel (Mental Health Task Force Member (Not Steering Committee), Beth Burazin (Mental Health Task Force Member (Not Steering Committee, Consumer); September 23, 2014 Focus Group Sessions attended by 30 individuals and follow-up phone call with one individual
- 4. Milwaukee County Mental Health Board (MCMHB): Pete Carlson (Mental Health Board Voting Member, Mental Health Task Force Co-Chair), Kimberly Walker (Mental Health Board Voting Member); September 24, 2014
- 5. Public Policy Forum: Rob Henken (President); September 24, 2014
- Redesign Task Force (Redesign TF): Joy Tapper (Mental Health Task Force Member (Not Steering Committee), Executive Director of Milwaukee Health Care Partnership); Phone call on October 10, 2014

## **BHD Complex Intake and Referral Process**





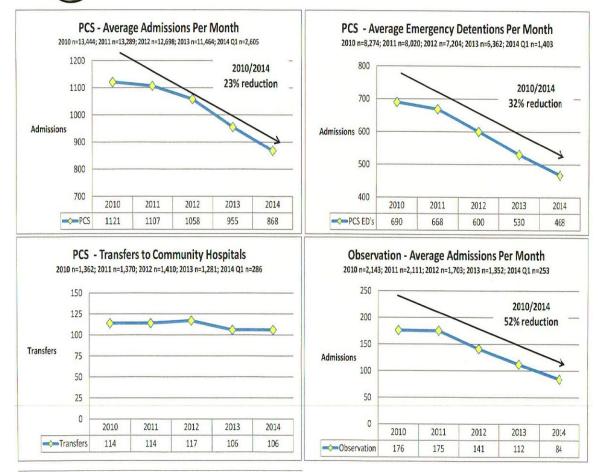
### **Informational Points about Process (per BHD)**

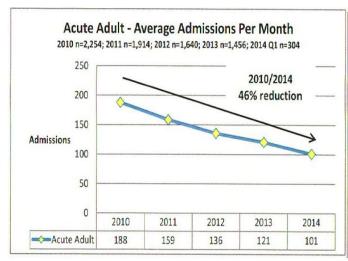
- Access Clinic Consumers who are in an acute emergency and not appropriate for solely urgent assessment and medication interventions are referred directly to PCS (or community ER if concurrent or primary emergency medical condition).
- Crisis Line –Contacting the crisis line, based upon the clinicians triaging of need (and known benefits), may refer to services (or service entry point, ie contact insurance for list of in-network providers) including Access Clinic. In addition clinician may contact 911 for EMS/Law Enforcement Response, refer to local hospital (medical or psychiatric) voluntarily, refer to PCS Voluntarily and/or send Crisis Mobile Team.
- Response from 911 Law Enforcement, with EMS if needed, is dispatched from 911, the CART can be dispatched from 911 and they can self-dispatch from monitoring the emergency calls radio. For the Crisis Mobile Team to be called, the responding Law Enforcement must assertively ask for Crisis Mobile involvement.
- There is a large percentage of police-escorted voluntary patients (approximately 35%) who are brought directly to PCS (as opposed to using an EMS/Community Hospital catchment where they proceed to the closest Emergency Room/Hospital) and second, while procedural alignment with Milwaukee Police Department is good (including continued plans for CART and CIT expansion), coordination with the other 14+ smaller municipalities is challenging at best.
- Treatment Director Designee A Treatment Director Designee (for other than the Act 235 Pilot) must be a psychiatrist and per state statute can only place a treatment directors hold, the Treatment Directors' Affidavit (TDA) on patients who are currently an inpatient in a psychiatric unit.
- 24-Hour Evaluation Deadline Under Wisconsin State Statutes for the Treatment
  Directors Supplement (TDS) requirement in Milwaukee County, the certification of the
  Emergency Detention by Law Officer meeting the commitment requirements and the
  patient not being appropriate for voluntary treatment must be completed within 24
  hours of detention, but with the new language allowing tolling of time spent in
  medical clearance.
- A BHD transfer coordinator attempts to find a bed at a partner MOU facility (patients on emergency detention) or any in-network provider for voluntary patients. Despite this, the MOU facility, per Wisconsin State Statute 51.15(2), may refuse to detain the patient. All rational for refusals are tracked by our transfer coordinator. Physicians use clinical judgment and may place some patients they believe will either not need treatment beyond 48 hours or would be clinically appropriate for transfer after 48 hours of rapid stabilization on the observation unit pending consideration of transfer to an MOU partner facility. All other patients are admitted to one of the acute units.

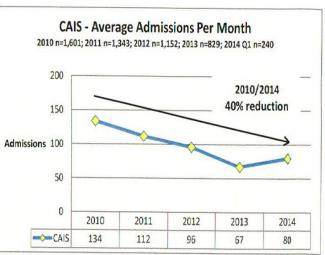
### **Utilization Report**

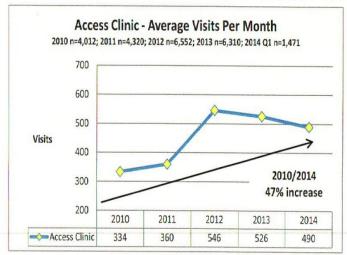


#### 2010 - 2014 Q1 Milwaukee County Behavioral Health Division Utilization Trends









### **BHD Complex Staffing Information (per BHD)**

#### **BHD Inpatient Unit Staffing Ratios**

IPU	RN to Patient Ratio	CNA: patient ratio	Notes	
ITU	1:4 to 1:6	1:8	Other professionals assigned to this unit include one (1) Psychiatrist, two (2) Psychologists, two (2) Social Workers, .5 Music Therapist, and one (1)1 Occupational Therapist. More CNA staff is assigned to cover patients on 1:1 Observation as necessary. On any given day, approximately 15 patients have 1:1 coverage.	
ATU	1:6 to 1:8	1:8	Other professionals assigned to this unit include one (1) Psychiatrist FTE (2 different Psychiatrists), two (2) Psychologists, two (2) Social Workers, .5 Music Therapist, and one (1) Occupational Therapist. ATU has Medical Residents assisting in providing care to patients.	
WTU	1:6 to 1:8	1:8	Other professionals assigned to this unit include one (1) Psychiatrist FTE (2 different Psychiatrists), two (2) Psychologists, two (2) Social Workers, .5 Music Therapist, and one (1) Occupational Therapist.	
CAIS	1:6 -1:8	1:8	Other professionals assigned to this unit are 1.5 Psychiatrists (3 Physicians), one (1) Psychologist, Medical Students, two (2) Social Workers, .5 Music Therapist, one (1) Occupational Therapist. During the school day, there are also two (2) teachers on the unit.	

According to BHD, assessment of staffing needs is based on census, patient needs, patient behavior, and staff hours available. Decisions on these issues related to staffing are made prior to every shift, every day, by the Nursing Management team (Managers and Supervisors).

#### **BHD Inpatient Unit Registered Nurse and Certified Nurse Assistant Staffing Rates**

The base Nursing staffing rates are listed below for each of the program areas. Base is the preferred number of staff per shift. Budget is how many positions (FTEs) the base number equates to in order to provide year round coverage.

For the Crisis Branch this is the number required for both PCS and Observation, Nursing staff will frequently float back and forth between the 2 services based on census, acuity, number of admissions etc. in each service, so they are staffed with an aggregate number. This is also the case for Psychiatry staff. Psychiatry staff will often work in both service areas based on clinical need. Additionally on the observation unit there is also a FT- OT staff, Clinical Social Work position and a Peer specialist position. Coverage on the Observation unit is also handled by Clinical staff on the Mobile Team

Crisis								
Shift		Base	Budget					
1	RNs 5		8					
	CNAs	4	6.5					
2	RNs	6	10					
	CNAs	4	6.5					
3	<b>3</b> RNs		8					
	CNAs		6.5					
total	RNs	16 26						
	CNAs	12	19.5					

In CAIS (Child Adolescent Inpatient Service), census fluctuates widely. Staff can either be pulled in to the service or out of the service based on Clinical factors not only on CAIS but the entire facility. Listed below is the base numbers that are budgeted to the service.

CAIS								
Shift		Base	Budget					
1	RNs	3	5					
	CNAs	2	3					
2	RNs	3	5					
	CNAs	2	3					
3	RNs	2	3					
	CNAs	0	0					
total	RNs	11	13					
	CNAs	4	6					

The preferred staffing ratio for RN is 1 RN to 6 Patients for units 43B and 43C, and either 1 to 4 or 1 to 5 on the intensive treatment unit. The minimum staffing ratio is 1 to 8 on units 43B and 43C and 1 to 6 on 43A. The base staffing number is adjusted based on census caps.

	Acute Adult			
unit	shift		Base	Budget
43A	1	RNs	4	6.5
Intensive Treatment		CNAs	3	6
Census cap 18				
	2	RNs	4	6.5
		CNAs	3	6
	3	RNs	2	3
		CNAs	2	4
425	4	DNI		6.5
43B General Treatment Unit	1	RNs	4	6.5
Census Cap 24		CNAs	3	6
	2	RNs	4	6.5
	2	CNAs	3	6
		CIVAS	3	U
	3	RNs	1	2
		CNAs	2	4
43C	1	RNs	4	6.5
Women's Treatment Unit		CNAs	3	6
Census Cap 24				
	2	RNs	4	6.5
		CNAs	3	6
	3	RNs	1	2
		CNAs	2	4
	total	RNs		46
		CNAs		42

#### **Consumer and Advocate Interview Questionnaire**

Stakeholder Sessions for Milwaukee County Behavioral Health System Assessment (MCBHSA)

#### Objective:

To hear from individuals with lived experience and the individuals who advocate on their behalf regarding input on the strengths, progress, challenges and gaps of the Milwaukee County behavioral health system, in order to gain insights on the broader redesign and system issues, including impact on such areas as access, quality, recovery and best practices.

Various community stakeholders provided input to previous studies by the Human Services Research Institute (HSRI), Technical Assistance Collaborative (TAC) and Public Policy Forum (PPF), including the 2010 study report on the adult mental health system in Milwaukee County and the more recent capacity study this past April. We'd especially like to build on the input from those previous studies to capture any new or updated information on the progress that has been make or issues that have emerged since then.

Stakeholder Questions (please base your comments on your own experience or those of others who have sought MH/SA services from Milwaukee County):

- 1. What do you think is working well in the Milwaukee County behavioral health system?
- 2. What is not working well?
- 3. What problems do people who are eligible for publicly funded MH/SA services in Milwaukee County have around getting the services that they need?
- 4. Are there any services that you would refuse? Why?
- 5. We are interested in hearing from you about the 2010 HSRI study that solicited input from a broader group of stakeholders. Have you seen improvements in any of the following areas outlined in the 2010 report:
  - a. Recovery-oriented and consumer-centered system
  - b. Rebalancing the service system for a greater focus on community-based services
  - c. System capacity to divert individuals in crisis from inpatient and emergency services
  - d. Inpatient capacity and role of local hospitals in admitting individuals with complex needs
  - e. Quality and innovation in the service delivery system
  - f. Integration of MH/SA services with primary health care, and coordination with law enforcement and private health systems
- 6. What is the biggest need for change or improvement to the overall Milwaukee County behavioral health system?
- 7. Do you think that you and others with lived experience have an active voice in shaping improvements to the overall system of behavioral health services that are available in Milwaukee County?

If you have questions or would like to provide additional comments, please contact Heidi Pankoke from TMG at heidi.pankoke@tmg-wis.com

### **Key Sources**

Behavioral Health Division Request for Information. Community-Based Long-Term care Options.'

http://county.milwaukee.gov/ImageLibrary/Groups/cntyHHS/Contracts/2014/Final\_CommSvcs toSupportCenral-.pdf. Accessed August 20, 2014.

Analysis of Adult Bed Capacity For Milwaukee County Behavioral Health System.' Human Services Research Institute, Technical Assistance Collaborative, and Public Policy Forum.' Draft submitted to Milwaukee County Behavioral Health Division, September 2014.

Purtell. D. (2012). Wisconsin State Public Defender. 'Milwaukee County Chapter 51 Emergency Detention.'

http://county.milwaukee.gov/ImageLibrary/Groups/cntySupervisors/cntybrdspecialcommittees/2011/041911NewBHDPacket.pdf. Accessed August 27, 2014.

Transforming the Adult Mental Health Care Delivery System in Milwaukee County.' Human Services Research Institute. October 2010.

Behavioral Health Divison. (September 2014). 'Progress on HSRI 2010 Report Recommendations.'

BHD Evidence Based Practices (EBP) used in Community Access to Recovery Services document

2015-2017 BHD Strategic Vision for Community Access to Recovery Services Division (CARSD) document

BHD answers to assessment questions.pdf. Accessed September 19, 2014.

http://docs.legis.wisconsin.gov/2013/related/acts/235. Accessed on September 18, 2014.

http://legis.wisconsin.gov/lc/publications/act/2013/act235-ab500.pdf. Accessed on September 18, 2014.

Critical Juncture.' Mental Health Task Force. http://www.milwaukeemhtf.org/wp-content/uploads/2014/06/Critical-Juncture-MHTF-2004.pdf. 2004. Accessed September 2, 2014.

**BHD SMART Goal Progress.** 

http://county.milwaukee.gov/ImageLibrary/Groups/cntyHHS/BHD/MH-Redesign/20130603SMARTGoals2013-2014.pdf. Accessed on September 11, 2014.

WHA Behavioral Health Task Force Whitepaper.' Wisconsin Hospital Association, Inc.. http://legis.wisconsin.gov/lc/committees/study/2012/12CH51/files/oct4whitepaper\_ch51.pdf. 2010. Accessed September 2, 2014.

Milwaukee County 2015 Recommended Operating & Capital Budget Narratives: http://county.milwaukee.gov/ImageLibrary/Groups/cntyDAS/PSB/Budgets/2015-Budget/2015-CEX-Budget/2015CountyExecutiveRecommended.pdf

Multiple data sources from BHD, DHS MHSAS and HCAA available (18MB file)