Milwaukee County Strategy Dashboard Presentation: HEHNSP Committee

Overview and Progress Thus Far...

July 13, 2022



1. Brief overview of purpose of Dashboard

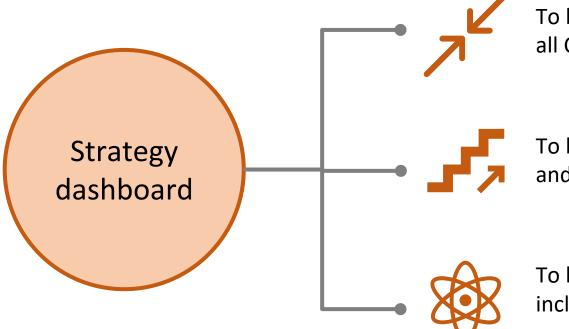
Agenda

- 2. Progress to date
- 3. Next Steps
- 4. Review Strategy Dashboard



Strategy Dashboard

To answer the question "how do we know if we are making progress toward our vision?"

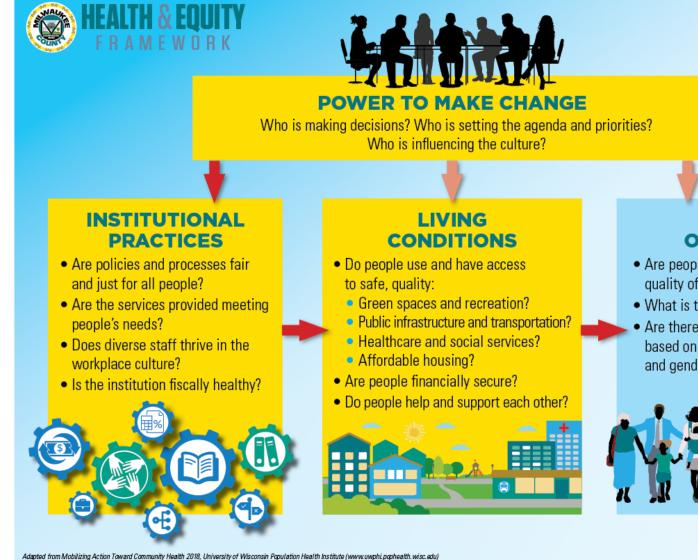


To be a single source of truth for aligning all County government efforts.

To be used as a performance management and communications tool.

To live out our values of integrity, inclusion, and influence.

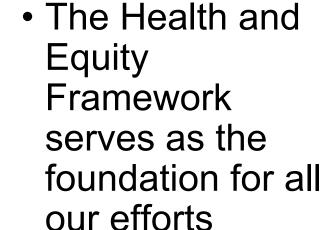




HEALTH OUTCOMES

ONE COUNTY

- Are people reporting a good quality of life?
- What is the life expectancy?
- Are there differences in health based on group (for example, race and gender)?



• It is our "Theory of Health"



Connecting the Dots



Progress to Date

- Full-time Project Manager
- Workforce Data
- Overdose Data
- Medical Examiner Mortality Data
- Housing Data
 - Collaborating with the Community Development Alliance
 - Homeownership rate



Next Steps

- Housing Data
 - Additional data sets will include
 - Rent burden
 - Homeless count
 - Eviction
 - Anti-displacement
- Living Conditions Data Sets
 - Department KPIs connect to strategic plan





MILWAUKEE COUNTY